



COMPATIBILITY

At the top of each section of the manual, compatibility is shown

Android Only available for Android devices.







(i)

Bettings Art just

Android NOTE: For Android users, after pairing with Bluetooth your watch will ask you to sync data and time.



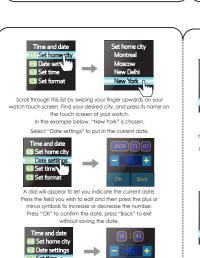
SETTINGS - Android/iOS

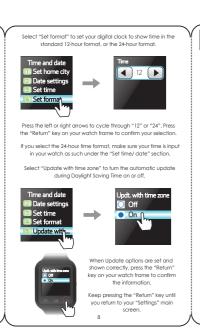
At any time while using Apps, pres the "Return" key to return to the previous page.

Eventually, you will be taken back









Some compatible BT notice Apps are listed below:

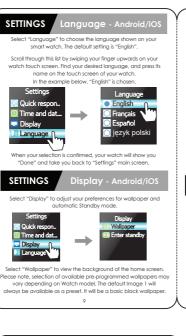
SMS Messaging


What's App


Message +

Gmail Gmail NOTE: Open source App compatibility with "Notifier" may vary based on software design and are subject to change without notice.

Para Produce
Plants
Plants
Plants
Whenes see a mode



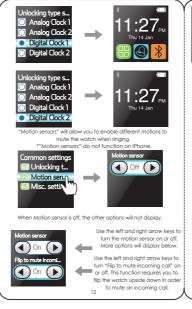




RINGTONE - Android

"Unlocking type selection" will allow you to select the type of clock you want your watch to display when your watch is

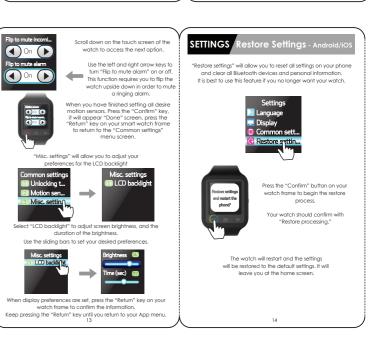
It should appear as "Avon Future Watch" Select it to begin pairing.



Scroll down on the touch screen of your watch to select your preferred "Ringtone".

art watch comes pre-programmed with 5 ringt choose from. Scroll down to see all 5 options.

Ringtone
Ring1
Ring2
Ring3
Ring4





NOTIFIER - Android









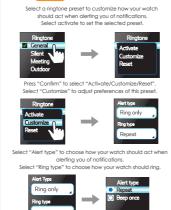


Jump to date

Go to today



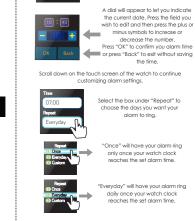
Your watch will take you back to your App menu screen




00:00:00







Use the left and right arrow keys to turn the alarm on or off.



Press the "Return" key on the watch frame to return to your Alarm menu. Scroll down on the touch screen of the watch to continue

 $\rightarrow$ 





the frame of your watch once you have confirmed your alarm details.



PHONE BOOK - Android/iOS

Please note, you will need to disconnect from "BT music

before your watch can access your contacts list. If your

watch asks you to disconnect, press the "Confirm" button on the watch frame before proceeding.







timer and step counter.





00:00 oo

When you are finished using your Stopwatch, press the "Return" key on the watch frame to return to your App menu screen.



×÷

CALCULATOR - Android/iOS

home screen to access your calculator.



Monitoring time 00:00:00 Results None Start Back

Monitoring times 07:45:16 Resulter Good Stop Reset

Repeat
Everyday
Alarm tone
Ring1



Alarm tone
Ring 1
Ring2
Ring3
Ring4



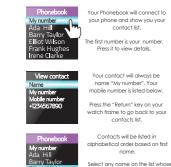
Sleep Monitor, press the "Return" key on the watch frame to return to your App menu screen.

phone's camera.

your watch a couple seconds to sync the image preview before taking a photo.

en switching from portrait to landscape, give







0 0

after a call has been connected.

ANTI-LOST - Android

home screen to use the watch and phone tracking feature.


Press the "Confirm" key on the smart watch frame to either jump back to today's present date afte scrolling, or to jump to a specific date.

Press "Jump to date" in order to input

a specific date you want to see on the calendar.

Press into the date display

date you wish to look at.




Line Table



List State Communication

After the call is connected, you can access a numeric keypad. This is useful if you are on a call that requires you to make numeric selection.


Press the "Numeric Keypad" button and a keypad will











reaches the set alarm time.

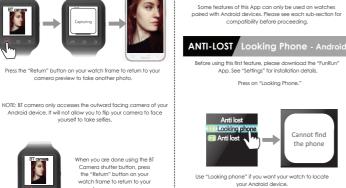
daily once your watch clock reaches the set alarm time.







contact you want to view, or who you want to call.








Press the "Confirm" or "Return" key to stop the Anti-lost alert until you find your phone.

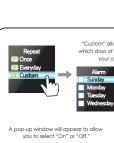
Elliot Wilson 00:08:46

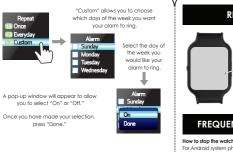
 $\rightarrow$ 












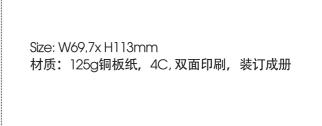












12:00 AM

12:00 AM

Use the left and right arrows key turn the alarm on or off.







Music control?  Yes, it controls music playing. In addition to PLAY/PAUSE/PLAY BACK or forward next song and adjust volume.
Reply Messaging? Watch does not support reply messaging functions.
Full function uses on the watch? The watch is not authorized to have full functions on iOS Phones by license. But it can support all the functions with Android phones.
Message notification is not shown on the watch? Re-connect Bluetooth with android phone or, restart the apps on the phone and pair with the watch again.
<b>Does it support playing games?</b> No, it does not support playing games.
May I save my picture or music in the watch? It is not capable to store files in the watch.

Phone calling and speaking on the watch?
Yes, always set the smart phone with high volume and speak close to the watch to have better calling function.
If the smart phone calling signal to the watch is not good enough, always go back to the smartphone to carrifue with your call.

Why the watch cannot show all of the smartphone's contact list? It is limited by the internal memory of watch.

supply plug or directly to a car's cigarette lighter.
Do not place the device or batteries near a fire, or into direct sunlight Heating the device and/or the battery can cause additional heating, breaking, or ignition of the battery inside the device.
Do not confinue charging the battery if it does not recharge within the specified charging firme. Doing so may cause the battery to become hot, rupture, or ignite.
To preserve notural resources, please recycle or dispose of batteries properly. This product contains lithium-ion batteries, Local, state, or federal laws may prohibit disposal of lithium-ion batteries in addinary trash. Consult your local waste outhority for information regarding available recycling and/or disposal options.
Do not attempt to modify, change, or replace your battery.

<ul> <li>Do not use your device if the battery begins to emit odour, overhe or begins to leak.</li> </ul>
• Do not touch any leaking materials or breathe fumes emitted.
Do not allow children and animals to touch and exposed battery.
The battery contains dangerous substances, do not open the pattery, or insert anything into an exposed battery.
50

